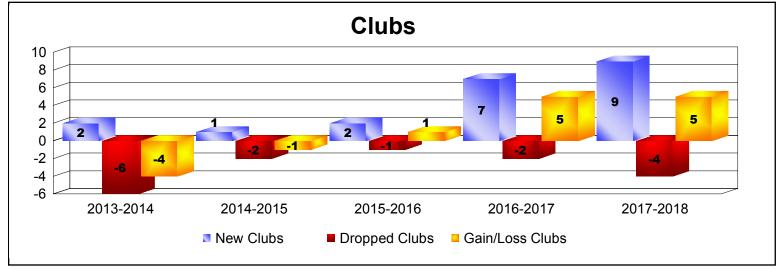
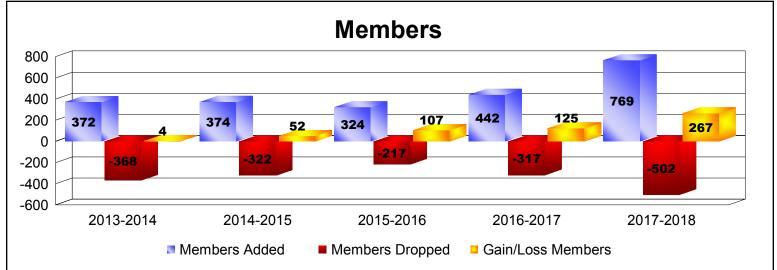
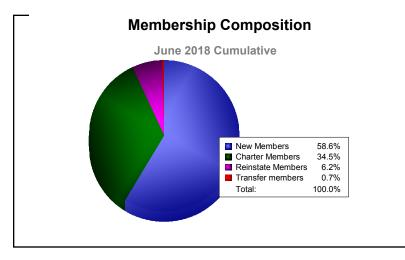
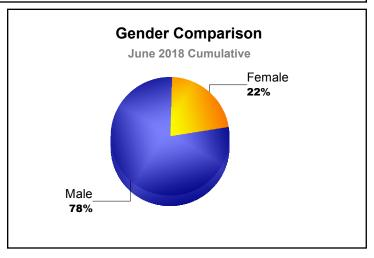
District 306 B1 As of June 2018 Cumulative

Year	New Clubs	Dropped Clubs	Gain/ Loss Clubs	New Members	Charter Members	Reinstate Members	Transfer Members	Total Member Added	Total Members Dropped	Gain/ Loss Members
2013-2014	2	-6	-4	220	78	69	5	372	-368	4
2014-2015	1	-2	-1	269	65	38	2	374	-322	52
2015-2016	2	-1	1	245	58	20	1	324	-217	107
2016-2017	7	-2	5	259	164	5	14	442	-317	125
2017-2018	9	-4	5	451	265	48	5	769	-502	267
Average	4	-3	1	289	126	36	5	456	-345	111









MBR0065 Page 1 of 1 8/27/2018 9:24:14AM